gulplug

A NEW WAY TO CONNECT

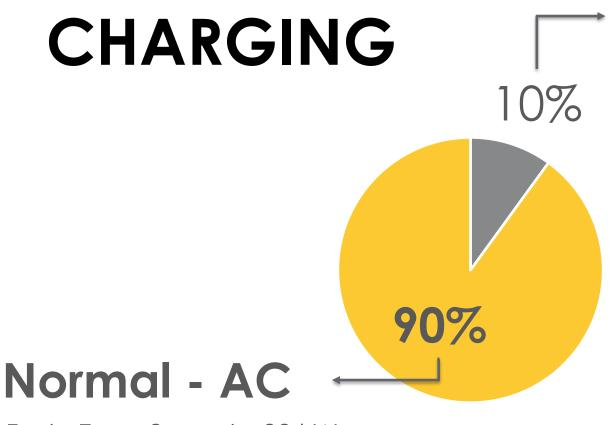
Hands-free charging for electric vehicles

PAIN POINT

Charging... since 1948!







Rapid - DC

CHAdeMO - 50 kW CCS Combo - 50 kW Supercharger - 120 kW 200 kW ? 250 kW ? 350 kW ? 400 kW ?

Fast - Type 2 - up to 22 kW Slow - domestic outlet - 1 kW

sources: France EDF and U.S. Department of Energy's Office of Energy Efficiency and Renewable Energy (EERE)



WHY A MANUAL CONNECTION?

Manual plug-in






Hands-free request







SOLUTION HANDS-FREE CHARGING







home or office at normal speed charge











SELFPLUG[®]

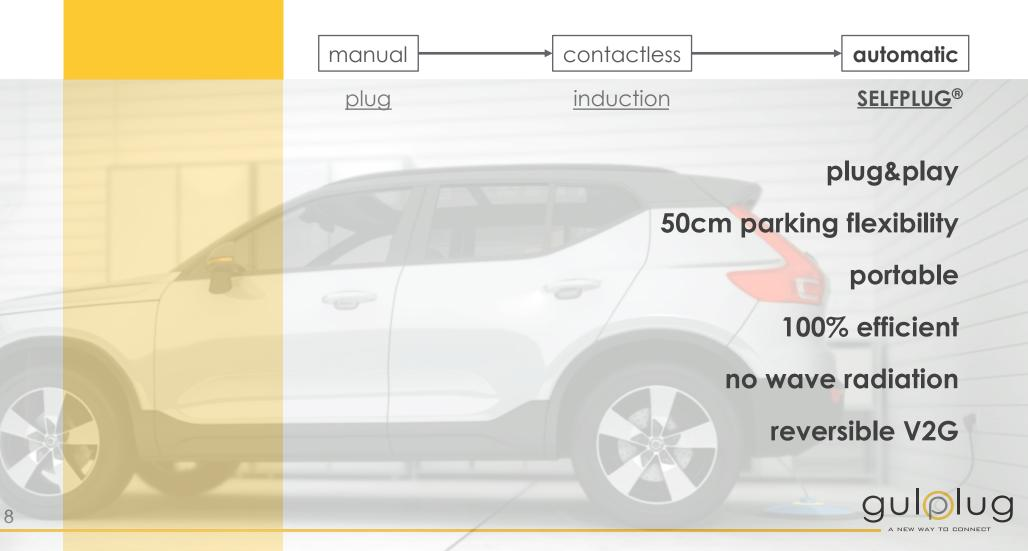
easier, faster & safer

hands-free portable up to 22 kW 100% efficiency

no radiation



BENEFITS OF CONDUCTIVE SELFPLUG®



SUIPICONNECT

xavier.pain@gulplug.com +33 (0)6 84 51 68 62